

Color-coded panel clearly indicates the line and grade functions to minimize crew training and setup errors.

The industry's largest display lets you see the % Grade from outside the manhole. Protective coating prevents damage from stones and debris.

Spectra Precision Laser proven performance and quality...supported by the industry's leading service centers.

Armor-Plated housing provides unmatched protection from sewage effluents and cleans up like new. Rubberized front bumper lets you set the unit upright on concrete while also providing protection from knocks when going down the manhole.

Full-function remote included with the DG711 permits On-Off, Line and Grade adjustments, as well as Line Set/Check functionality.



DG711

Versatile pivot point easily establishes your start point:

- Reflective Target enhances a laser plumb bob
- Super-bright LED enables easy instrument or optical plummet alignment
- Use the two color "+" marks for plumb bobs

Both models have a Steep Grade Option, to manually "rake-in" grades up to 100%. Universal Connector lets you hook up to an optional 12V battery, and allows fast service diagnostics and software upgrades.

Both units can be programmed by your dealer to provide LCD Panel instructions in English, Dutch, Finnish, French, German, Italian, Japanese, Portuguese, Spanish or Swedish.

Remote controls line and offers full on-off capability if left in the manhole overnight.



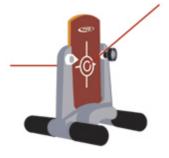
DG511



RUGGED, RELIABLE, REPEATABLE

Your job sites involve some of the harshest conditions found in any industry. You need equipment that can stand up to corrosion from acids, chemicals, salts and other destructive underground elements, as well as to the physical abuse typical in the construction industry. The Spectra Precision Laser DG711 and DG511 pipe lasers from Trimble are designed to meet those conditions.

Built tough for long-lasting performance and reliability, the DG711 and DG511 pipe lasers are completely waterproof and designed to ensure easy cleanup. They are also easy to assemble with a full range of setup accessories available, and easy to use with straightforward, "no-instructions-required" controls. They even keep track of their own maintenance needs, notifying you at regular intervals (you decide how often) when it's time for a checkup. The DG711 and DG511 pipe lasers are simply the toughest, smartest tools you'll ever own!




Our patented Target Lens collects the beam and transfers the spot up at the angle viewed by the pipe layer, making it very easy to see the laser beam. **SELF-LEVELING:** The DG711 and DG511 feature the largest automatic leveling range in the industry providing quick, easy setups, regardless of grade. Unlike traditional pipe lasers, they eliminate the need for rough leveling and minimize crew training. Simply set up the laser in the pipe, manhole or open cut without the need to swivel or rough level the unit. No need to reset the unit or HI, over the center point when rough leveling.













LINE SET: The Line Set/Check capability of the pipe laser allows you to raise the beam outside of the trench for fast line setup or checking. Raising the laser beam out of the trench to an above-ground stake saves you time—instead of having to move the excavator off line during setup of the pipe laser, you can just get on with your job. In addition, the Line Set-Check feature is ideal for rechecking the line in pipe jacking puts after each push. Only available on the DG711.

1230 (English) and 1237 (Metric) Invert Plates –

Unique heavy-duty plate provides an easy way to self-center the laser in pipes in the 250 – 400 mm (10 – 15 inch) diameter range, or to be used as a stable base for open cut setups with the 1239 Pole Kit. Eliminates the need for multiple foot screws. Kit includes leveling feet for the 1230 and 1237 invert plates.



1239 Extended Height Vertical Pole Kit -

Attaches to all mounting plates and T-bars to set the laser at the correct elevation in open cut, flat bottom, or drop manholes.



1244 T-bars -

Two sizes simplify manhole, drop manhole, or large diameter pipe setups ranging from 84 cm to 2 m (2 ft. 9 inches to 6 ft. 8 inches). Provides secure mounting for high theft or vibration areas.



956 Optically Enhanced Pipe Target -

Uses special optical elements to enhance beam brightness. Has two adjustable inserts to self-center in pipes from 150 to 500 mm (6 to 21 inches) in diameter. Level vial facilitates use in other positions and in larger pipe.



Spectra Precision Laser LL200 Auto Leveling Grade Checking Laser –

Complete package with tripod and grade rod lets one person check grade anywhere, above or below ground, along the pipe run.



1211 Automatic Laser Plummet –

Auto plumbing-- visible red laser that replaces the 5/8 x 11 instrument hold down on tripods or on the 1017 Manhole Mount. Versatile—lets you decide to first position the laser, or the instrument, over the manhole centerline for varying job conditions.



936 Adjustable Large Pipe Target –

Self- centers in 400 to 800 mm (15 - 30 inch) pipes. Can also be clamped to a 2 x 4 timber for larger pipe sizes.



1017 Manhole Mount -

Attaches to a manhole cone or riser so any 5/8 x 11 instrument can be easily plumbed over the pipe laser.



929 Blower –

Variable speed, high-capacity output, minimizes beam refraction to prevent grade sag. Operates on 12V DC.



1214 Line String Adapter -

Adheres to the top pivot point to provide accurate string positioning for quick setup.



EW1160-1

Provides additional one-year increments of warranty coverage up to a total of three years. Eliminates unplanned repair expenses, and is honored globally at authorized service centers.



1233 Scope Kit -

Helps align the laser for over-the-top setups, or one-person second-day setups in large pipe. Includes adapter.



1161 Heavy-Duty Tripod -

Non-warping cured wood legs provide a stable setup for over the top setups, or grade checking. Includes Safety Chains to prevent tipover.



P20/P20B Alkaline Battery Pack -

Great backup if you forget to charge the unit. Insert four D-cell alkaline batteries and get over 40 hours of use. Included with the DG711.



P21 12V DC Battery Power Cable -

Another option for providing power for extended periods of operation or for backup in remote areas.

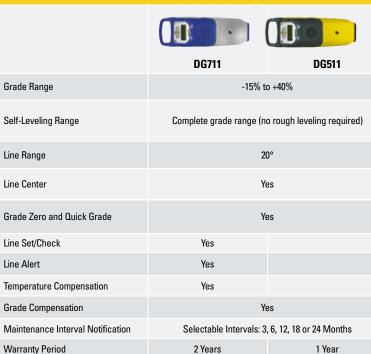


P22 Cigarette Lighter Charger -

Provides the ability to charge the battery pack overnight in the work vehicle or for a refresher charge to finish the workday.



PERFORMANCE SPECIFICATIONS



LASER CLASSIFICATION

Laser output 4.5–5 mW (maximum allowable)

Laser classification 3A/3R

GENERAL SPECIFICATIONS

Weight 3.6 kg (8.0 lbs.) Length 37.5 cm (14.75 inches) 14 cm (5.5 inches) Diameter Housing material **Armored Die Casting** Hard Anodized Aluminum NiMH / 60 Hours with Daily Setup at 20° C (68° F) Battery type and life Sealed (NiMH), 0-Ring Sealed Removable (Alkaline) Battery pack Operating voltage 6-16V DC Operating temperature -20° to 60° C (-4° to 140° F) Storage temperature -30° to 60° C (-23° to 140° F) Waterproof Continuous Submersion at 3 m (10 ft.)

WIRELESS REMOTE SPECIFICATIONS

Functionality	7 Button Power, Line and Grade Adjustment, Line Set	3 Button Power, Line Adjustment
Through the Pipe Range	225 m (750 ft)	
Front / Over the Top Range	150 m (500 ft)	
Rear Range	10 m (30 ft)	
Battery life (normal operation)	3 Years / 36 Months	2 Years / 24 Months

THE ORIGINAL AND STILL THE LEADER.



CONSTRUCTION TOUGH

Well known for their innovative features and rugged dependability, Spectra Precision Lasers are used by more construction professionals around the world than any other brand.

STRONGEST WARRANTY

With the largest dealer and service network in the industry, no other company can match the service and support you'll get with Spectra Precision Lasers.

EASIEST TO USE

Spectra Precision Lasers have the most advanced productivity features you'll find, because you make a lot more money working than you do setting up lasers.



YOUR LOCAL SPECTRA PRECISION LASER DISTRIBUTOR

WWW.TRIMBLE.COM/SPECTRA

Trimble Construction Division 5475 Kellenburger Road Dayton, Ohio 45424 USA

800-538-7800 (Toll Free in USA) +1-937-245-5154 Phone +1-937-233-9441 Fax

© 2006, Trimble Navigation Limited. All rights reserved. Trimble, the Globe & Triangle logo, and Spectra Precision are trademarks of Trimble Navigation Limited, registered in the United States Patent and Trademark Office and in other countries. All other trademarks are the property of their respective owners. Reorder PN 022546-015A (07/06)

NORTH AMERICA

Trimble Construction Division 5475 Kellenburger Road Dayton, Ohio 45424 USA 800-538-7800 (Toll Free) +1-937-245-5154 Phone +1-937-233-9441 Fax

EUROPE

Trimble GmbH Am Prime Parc 11 65479 Raunheim GERMANY +49-6142-2100-0 Phone +49-6142-2100-550 Fax

LATIN AMERICA

Trimble Navigation Limited 6505 Blue Lagoon Drive Suite 120 Miami, FL 33126 USA +1-305-263-9033 Phone +1-305-263-8975 Fax

AFRICA & MIDDLE EAST Trimble Export Middle-East

P.O. Box 17760 Jebel Ali Free Zone Dubai U.A.E. +971-4-881-3005 Phone

+971-4-881-3007 Fax

ASIA-PACIFIC

Trimble Navigation Australia PTY Limited Level 1/120 Wickham Street Fortitude Valley, QLD 4006 AUSTRALIA +61-7-3216-0044 Phone +61-7-3216-0088 Fax

CHINA

Trimble Beijing
Room 2805-07
Tengda Plaza
No. 168 Xiwai Street
Haidian District, Beijing
CHINA 100044
+86-10-8857-7575 Phone
+86-10-8857-7161 Fax
www.trimble.com.cn